

### **INDIVIDUAL CLUB ACCOUNTS**





2022-2023 SEASON























# AC AJACCIO

SAS + ASSOCIATION + HOLDING

PROFIT AND LOSS ACCOUNT	К€
Broadcasting rights	14 020
Sponsors - Advertising	5 950
Gate receipts	2 329
Other income	9 723
TOTAL NON-TRANSFER EARNINGS	32 022
Total payroll	16 174
Amortisation of transfer fees	351
Players' agents / Intermediaries fees	530
Other expenses	12 769
TOTAL NON-TRANSFER EXPENSES	29 824
TOTAL NON-TRANSFER EXPENSES  OPERATING RESULT (LOSS)	29 824
OPERATING RESULT (LOSS)	2 198
OPERATING RESULT (LOSS)  PROFIT (LOSS) FROM TRANSFERS	2 198
OPERATING RESULT (LOSS)  PROFIT (LOSS) FROM TRANSFERS  Financial profit (loss)	2 198 1 126 -386



ALANCE SHEET	K€
tangible assets : transfer fees	599
ther fixed assets	11 039
eceivables on player transfers	62
ther current assets	5 719
ash and marketable securities	1940
OTAL ASSETS	19 359
et equity	3 618
hareholder current accounts	0
rovisions for liabilities and charges	652
nancial debts	6 517
ebts on player transfers	120
ther debts	8 452
OTAL LIABILITIES	19 359

NET PROFIT (LOSS)



## **ANGERS SCO**

SA + ASSOCIATION + FINANCIÈRE LE BURON + SUBSIDIARIES

PROFIT AND LOSS ACCOUNT	К
Broadcasting rights	16 29
Sponsors - Advertising	5 44
Gate receipts	3 05
Other income	2195
TOTAL NON-TRANSFER EARNINGS	46 74
Total payroll	36 36
Amortisation of transfer fees	5 69
Players' agents / Intermediaries fees	3 42
Other expenses	14 62
TOTAL NON-TRANSFER EXPENSES	60 11
OPERATING RESULT (LOSS)	-13 36
PROFIT (LOSS) FROM TRANSFERS	21 74
Financial profit (loss)	-151
Exceptional profit (loss): Other	-2 86
PROFIT (LOSS) BEFORE TAX	3 99
Corporation tax	-44

3 549



BALANCE SHEET	K€
Intangible assets: transfer fees	4 301
Other fixed assets	37 095
Receivables on player transfers	9 766
Other current assets	8 177
Cash and marketable securities	345
TOTAL ASSETS	59 684
Net equity	8 009
Shareholder current accounts	4 271
Provisions for liabilities and charges	5 644
Financial debts	11 486
Debts on player transfers	5 841
Other debts	24 434
TOTAL LIABILITIES	59 684
NET PROFIT (LOSS)	3 549

INDIVIDUAL CLUB ACCOUNTS 2022-2023 SEASON INDIVIDUAL CLUB ACCOUNTS 2022-2023 SEASON 05

NET PROFIT (LOSS)



## **AJ AUXERRE**

SAS + ASSOCIATION

PROFIT AND LOSS ACCOUNT	K€
Broadcasting rights	13 612
Sponsors - Advertising	7 999
Gate receipts	3 484
Other income	12 854
TOTAL NON-TRANSFER EARNINGS	37 949
Total payroll	30 265
Amortisation of transfer fees	1039
Players' agents / Intermediaries fees	1250
Other expenses	13 108
TOTAL NON-TRANSFER EXPENSES	45 662
TOTAL NON-TRANSFER EXPENSES  OPERATING RESULT (LOSS)	-7 713
OPERATING RESULT (LOSS)  PROFIT (LOSS) FROM TRANSFERS	-7 713
OPERATING RESULT (LOSS)	-7 713 1 542
OPERATING RESULT (LOSS)  PROFIT (LOSS) FROM TRANSFERS  Financial profit (loss)	- <b>7 713</b> 1 <b>542</b> -22





BALANCE SHEET	K€
ntangible assets : transfer fees Other fixed assets Receivables on player transfers Other current assets Cash and marketable securities	2 366 27 870 1 057 3 748 4 351
TOTAL ASSETS	39 392
let equity Chareholder current accounts Provisions for liabilities and charges Financial debts Debts on player transfers Other debts	16 071 9 241 1 734 4 280 1 632 6 434
OTAL LIABILITIES	39 392

NET PROFIT (LOSS) -7 621



## **STADE BRESTOIS 29**

SAS + ASSOCIATION

PROFIT AND LOSS ACCOUNT	К
Broadcasting rights	15 57
Sponsors - Advertising	10 45
Gate receipts	4 33
Other income	21 09
TOTAL NON-TRANSFER EARNINGS	51 45
Total payroll	33 14
Amortisation of transfer fees	9 35
Players' agents / Intermediaries fees	2 18
Other expenses	15 70
TOTAL NON-TRANSFER EXPENSES	60 38
OPERATING RESULT (LOSS)	-8 92
PROFIT (LOSS) FROM TRANSFERS	79
Financial profit (loss)	-63
Exceptional profit (loss): Other	4 05
PROFIT (LOSS) BEFORE TAX	-4 71
Corporation tax	14
NET PROFIT (LOSS)	-4 56



BALANCE SHEET	K€
Intangible assets : transfer fees	13 231
Other fixed assets	4 852
Receivables on player transfers	1832
Other current assets	4 140
Cash and marketable securities	2 088
TOTAL ASSETS	26 143
Net equity	6 580
Shareholder current accounts	4 033
Provisions for liabilities and charges	0
Financial debts	1528
Debts on player transfers	4 896
Other debts	9 106



#### **CLERMONT FOOT AUVERGNE**

SASP + ASSOCIATION

PROFIT AND LOSS ACCOUNT	K€
Broadcasting rights	18 382
Sponsors - Advertising	4 646
Gate receipts	2 971
Other income	19 967
TOTAL NON-TRANSFER EARNINGS	45 966
Total payroll	25 396
Amortisation of transfer fees	1572
Players' agents / Intermediaries fees	1294
Other expenses	15 848
TOTAL NON-TRANSFER EXPENSES	44 110
OPERATING RESULT (LOSS)	1856
PROFIT (LOSS) FROM TRANSFERS	19 150
PROFIT (LOSS) FROM TRANSFERS  Financial profit (loss)  Exceptional profit (loss): Other	<b>19 150</b> 41 -1 347
Financial profit (loss)	41

14 871

NET PROFIT (LOSS)



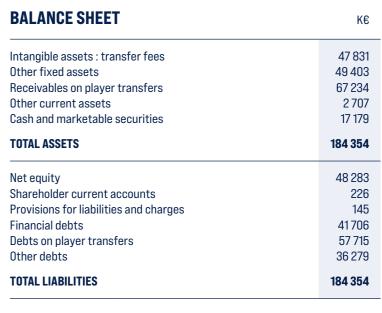
	0.000
Intangible assets : transfer fees Other fixed assets Receivables on player transfers Other current assets Cash and marketable securities	2 068 4 315 15 740 5 103 10 436
TOTAL ASSETS	37 662
Net equity Shareholder current accounts Provisions for liabilities and charges Financial debts Debts on player transfers Other debts	15 854 519 785 647 375 19 482
TOTAL LIABILITIES	37 662



## **RC LENS**

SAS + ASSOCIATION + SCI + Endowment fund racing cœur de lens

PROFIT AND LOSS ACCOUNT	K€
Broadcasting rights	26 273
Sponsors - Advertising	18 492
Gate receipts	13 576
Other income	26 718
TOTAL NON-TRANSFER EARNINGS	85 059
Total payroll	65 117
Amortisation of transfer fees	15 432
Players' agents / Intermediaries fees	3 133
Other expenses	31 712
TOTAL NON-TRANSFER EXPENSES	115 394
OPERATING RESULT (LOSS)	-30 335
PROFIT (LOSS) FROM TRANSFERS	33 454
Financial profit (loss)	-2 559
Exceptional profit (loss): Other	2 833
PROFIT (LOSS) BEFORE TAX	3 393
Corporation tax	-242
NET PROFIT (LOSS)	3 151



NET PROFIT (LOSS)

luchon luchon

INDIVIDUAL CLUB ACCOUNTS 2022-2023 SEASON INDIVIDUAL CLUB ACCOUNTS 2022-2023 SEASON 09



# LOSC

SA + ASSOCIATION + SCI DOMAINE DE LUCHIN

PROFIT AND LOSS ACCOUNT	K€
Broadcasting rights	34 288
Sponsors - Advertising	21 552
Gate receipts	11 669
Other income	39 498
TOTAL NON-TRANSFER EARNINGS	107 007
Total payroll	73 334
Amortisation of transfer fees	24 170
Players' agents / Intermediaries fees	2 752
Other expenses	44 084
TOTAL NON-TRANSFER EXPENSES	144 340
OPERATING RESULT (LOSS)	-37 333
PROFIT (LOSS) FROM TRANSFERS	70.740
PROFIT (LUSS) PROM TRANSPERS	72 748
	727.0
Financial profit (loss) Exceptional profit (loss): Other	-5 524 4 969
Financial profit (loss)	-5 524
Financial profit (loss) Exceptional profit (loss): Other	-5 524 4 969



ALANCE SHEET	K€
tangible assets : transfer fees	40 123
ther fixed assets	30 042
eceivables on player transfers	78 393
ther current assets	19 097
ash and marketable securities	18 571
OTAL ASSETS	186 226
et equity	-11 568
nareholder current accounts	44 565
ovisions for liabilities and charges	23 631
nancial debts	10 279
ebts on player transfers	36 882
ther debts	82 437
OTAL LIABILITIES	186 226

NET PROFIT (LOSS)



# **FC LORIENT**

SASP + ASSOCIATION + LF DÉVELOPPEMENT PROMOTION + SUBSIDIARIES

PROFIT AND LOSS ACCOUNT	K€
Broadcasting rights	32 954
Sponsors - Advertising	5 707
Gate receipts	4 022
Other income	3 394
TOTAL NON-TRANSFER EARNINGS	46 077
Total payroll	38 792
Amortisation of transfer fees	12 348
Players' agents / Intermediaries fees	4 848
Other expenses	13 730
TOTAL NON-TRANSFER EXPENSES	69 718
OPERATING RESULT (LOSS)	-23 641
PROFIT (LOSS) FROM TRANSFERS	32 762
Financial profit (loss)	-287
Exceptional profit (loss): Other	161
PROFIT (LOSS) BEFORE TAX	8 995
Corporation tax	-875
NET PROFIT (LOSS)	8 120



BALANCE SHEET	K€
Intangible assets: transfer fees	36 896
Other fixed assets	8 389
Receivables on player transfers	22 982
Other current assets	6 068
Cash and marketable securities	6 812
TOTAL ASSETS	81 147
Net equity	24 312
Shareholder current accounts	0
Provisions for liabilities and charges	0
Financial debts	19 104
Debts on player transfers	23 275
Other debts	14 456
TOTAL LIABILITIES	81 147
NET PROFIT (LOSS)	8 120

INDIVIDUAL CLUB ACCOUNTS 2022-2023 SEASON INDIVIDUAL CLUB ACCOUNTS 2022-2023 SEASON 11



### **OLYMPIQUE LYONNAIS**

CONSOLIDATED FINANCIAL STATEMENTS OF THE OLYMPIQUE LYONNAIS GROUP

COMBINED INCOME STATEMENT	K€	30/06/2023	% Total income	30/06/2022	% Total income
INCOME FROM ACTIVITIES (EXCLUDING PLAYER TRADING)		199 128	100%	160 475	100%
Capital gains / sales of players		77 302	39%	53 558	33%
Purchases used during the period		-60 742	-31%	-51 216	-32%
External costs		-52 443	-26%	-40 016	-25%
Taxes other than income taxes		-8 359	-4%	-7 506	-5%
Personnel costs		-156 695	-79%	-99 374	-62%
CURRENT OPERATING PROFIT		-1809	-1%	15 922	10%
Net depreciation, amortisation and provisions		-62 014	-31%	-65 764	-41%
Other operating income and expenses		-12 520	-6%	8 729	5%
OPERATING PROFIT		-76 344	-38%	-41 113	-26%
FINANCIAL PROFIT (LOSS)		-22 788	-11%	-15 735	-10%
PROFIT (LOSS) BEFORE TAX		-99 132	-50%	-56 848	-35%
Tax charge		1267	1%	1793	1%
Share of in net profit / loss of associates		-1 107	-1%	39	0%
NET PROFIT		20.070	500/	FF 047	0.407
NET PROFIT		-98 972	-50%	-55 017	-34%
Net profit attributable to equity holders of the parent		-97 817		-54 090	
Net profit/loss attributable to non-controlling interests		-1155		-926	



ASSETS KE	30/06/2023	30/06/2022
Intangible assets		
Goodwill	1866	1 919
Player registrations	53 296	73 287
Other intangible assets	1804	2 130
Property, plant & equipment	325 577	334 489
Rights-of-use assets	118 748	49 511
Other financial assets	47 305	50 134
Receivables on sale of player registrations (>1 year)	14 279	16 979
Investments in associates	2 888	3 943
Corporation tax receivables	1 197	1197
Deferred tax	5 728	4 786
NON-CURRENT ASSETS	572 689	538 374
Inventories	2 739	2 390
Trade receivables and assets on customer contracts	18 942	32 282
Receivables on sale of player registrations (<1 year)	8 655	23 183
Current assets held for sale	53 899	2 057
Other current assets, deferred income and accruals	50 014	25 805
Cash and cash equivalents	34 605	27 534
CURRENT ASSETS	168 854	113 253
TOTAL ASSETS	741 543	651 627


<b>LIABILITIES</b> KE	30/06/2023	30/06/2022
Share capital	261504	89 535
Bonuses	171 422	123 504
Reserves	-246 729	-231323
Other equity	11 586	148 120
Net profit attributable to equity holders of the parent	-97 817	-54 090
Equity attributable to equity holders of the parent	99 966	75 746
Non-controlling interests	5 404	2 314
TOTAL EQUITY	105 370	78 060
Infrastructure bonds	9 063	68 646
Infrastructure bank loans	0	83 722
Borrowings & fin. debts (portion > 1 year)	130 058	150 912
Player registration payables (portion > 1 year)	13 065	20 867
Non-current financial debts related to rental obligations	114 490	47 294
Other non-current liabilities	17 980	20 115
Provision for pension obligations	2 819	2 341
NON-CURRENT LIABILITIES	287 475	393 898
Provisions (portion < 1 year)	214	314
Financial liabilities (portion < 1 year)		
Bank overdrafts	111	243
Infrastructure bonds	60 349	194
Infrastructure bank loans	44 831	7 974
Current financial debts related to rental obligations	2 968	1768
Other borrowings & financial liabilities	96 608	22 664
Trade accounts payable & related accounts	31946	31940
Tax and social security liabilities	33 688	32 974
Liabilities on acquisition of player registrations (portion < 1 year)	31 089	34 964
Liabilities directly related to current assets held for sale	11 812	1649
Other current liabilities and deferred income	35 082	44 984
CURRENT LIABILITIES	348 699	179 668
TOTAL LIABILITIES	741 543	651 627



#### **OLYMPIQUE DE MARSEILLE**

SASP + OM ASSOCIATION + OM DÉVELOPPEMENT + OM MÉDIAS

PROFIT AND LOSS ACCOUNT	K€
Broadcasting rights	95 201
Sponsors - Advertising	62 505
Gate receipts	39 142
Other income	61 512
TOTAL NON-TRANSFER EARNINGS	258 360
Total payroll	147 448
Amortisation of transfer fees	40 169
Players' agents / Intermediaries fees	19 931
Other expenses	75 928
TOTAL NON-TRANSFER EXPENSES	283 476
OPERATING RESULT (LOSS)	-25 116
PROFIT (LOSS) FROM TRANSFERS	18 617
Financial profit (loss)	-505
Exceptional profit (loss): Other	-5 688
PROFIT (LOSS) BEFORE TAX	-12 692
Corporation tax	0





BALANCE SHEET	K€
ntangible assets : transfer fees	113 749
Other fixed assets	28 082
Receivables on player transfers	42 254
Other current assets	82 829
Cash and marketable securities	69 609
TOTAL ASSETS	336 523
Net equity	11 947
Shareholder current accounts	23 538
Provisions for liabilities and charges	10 764
Financial debts	32 922
Debts on player transfers	112 566
Other debts	144 786
TOTAL LIABILITIES	336 523

-12 692 NET PROFIT (LOSS)



## AS MONACO

SA UNDER MONACO LAW + ASSOCIATION

#### PROFIT AND LOSS ACCOUNT

Broadcasting rights Sponsors - Advertising Gate receipts Other income	49 232 16 37 2 626 42 663
TOTAL NON-TRANSFER EARNINGS	110 892
Total payroll Other expenses	112 946 41 145
TOTAL NON-TRANSFER EXPENSES	154 09 <sup>-</sup>
OPERATING RESULT (LOSS)	-43 199
Transfer compensation received : capital gain Amortisation of transfer fees Players' agents / Intermediaries fees	115 169 61 709 13 703
PROFIT (LOSS) FROM TRANSFERS	39 757
Financial profit (loss) Exceptional profit (loss): Other	-7 815 11 087
PROFIT (LOSS) BEFORE TAX	-170
Corporation tax	(

NET PROFIT (LOSS)



BALANCE SHEET	K€
Intangible assets : transfer fees	99 421
Other fixed assets	56 202
Receivables on player transfers	16 261
Other current assets	40 136
Cash and marketable securities	98 128
TOTAL ASSETS	310 148
Net equity	1052
Shareholder current accounts	33 940
Provisions for liabilities and charges	160
Financial debts	168 599
Debts on player transfers	49 787
Other debts	56 610
TOTAL LIABILITIES	310 148
NET PROFIT (LOSS)	-170



#### MONTPELLIER HÉRAULT SC

SASU + ASSOCIATION

PROFIT AND LOSS ACCOUNT	K€
Broadcasting rights	35 567
Sponsors - Advertising	7 523
Gate receipts	3 237
Other income	6 195
TOTAL NON-TRANSFER EARNINGS	52 522
Total payroll	51663
Amortisation of transfer fees	6 205
Players' agents / Intermediaries fees	2 814
Other expenses	16 932
TOTAL NON-TRANSFER EXPENSES	77 614
OPERATING RESULT (LOSS)	-25 092
PROFIT (LOSS) FROM TRANSFERS	6 808
Financial profit (loss)	-137
Exceptional profit (loss): Other	16 364
PROFIT (LOSS) BEFORE TAX	-2 057



BALANCE SHEET	K€
ntangible assets : transfer fees	9 406
ther fixed assets	5 834
eceivables on player transfers	14 515
ther current assets	9 427
ash and marketable securities	6 103
OTAL ASSETS	45 285
et equity	11 754
hareholder current accounts	49
rovisions for liabilities and charges	0
nancial debts	11 024
ebts on player transfers	8 578
ther debts	13 880
OTAL LIABILITIES	45 285

NET PROFIT (LOSS)

-2 319



## **FC NANTES**

SASP + ASSOCIATION

#### PROFIT AND LOSS ACCOUNT

Broadcasting rights Sponsors - Advertising Gate receipts Other income	30 90 11 04 16 85 21 82
TOTAL NON-TRANSFER EARNINGS	80 63
Total payroll Amortisation of transfer fees Players' agents / Intermediaries fees Other expenses TOTAL NON-TRANSFER EXPENSES	50 07 9 5 177 27 73 <b>89 0</b> 9
OPERATING RESULT (LOSS)	-8 46
OPERATING RESULT (LOSS)  PROFIT (LOSS) FROM TRANSFERS	-8 46 2 8
PROFIT (LOSS) FROM TRANSFERS  Financial profit (loss)	<b>28</b> 1

NET PROFIT (LOSS)



#### **BALANCE SHEET**

K€

Intangible assets: transfer fees	17 78
Other fixed assets	4 79
Receivables on player transfers	16 51
Other current assets	10 94
Cash and marketable securities	5 87
TOTAL ASSETS	55 90
Net equity	129
Shareholder current accounts	10 23
Provisions for liabilities and charges	63
Financial debts	8 38
Debts on player transfers	15 51
Other debts	19 84
TOTAL LIABILITIES	55 90

NET PROFIT (LOSS)

850



## **OGC NICE**

SASP OGC NICE + SARL PROMOFOOT + ASSOCIATION

PROFIT AND LOSS ACCOUNT	K€
Broadcasting rights	31142
Sponsors - Advertising	36 450
Gate receipts	6 703
Other income	23 493
TOTAL NON-TRANSFER EARNINGS	97 788
Total payroll	104 511
Amortisation of transfer fees	36 545
Players' agents / Intermediaries fees	11 994
Other expenses	41668
TOTAL NON TRANSFER EVERNOES	
TOTAL NON-TRANSFER EXPENSES	194 718
OPERATING RESULT (LOSS)	-96 930
OPERATING RESULT (LOSS)	-96 930
OPERATING RESULT (LOSS)  PROFIT (LOSS) FROM TRANSFERS	-96 930 32 500
OPERATING RESULT (LOSS)  PROFIT (LOSS) FROM TRANSFERS  Financial profit (loss)	<b>-96 930 32 500</b> -129





BALANCE SHEET	K€
ntangible assets : transfer fees	100 954
ther fixed assets	22 325
leceivables on player transfers	48 941
ther current assets	19 495
ash and marketable securities	45 128
OTAL ASSETS	236 843
let equity	58 548
hareholder current accounts	75 207
rovisions for liabilities and charges	141
inancial debts	12 752
lebts on player transfers	53 500
ther debts	36 695
OTAL LIABILITIES	236 843

NET PROFIT (LOSS) -64 037



#### **PARIS SAINT-GERMAIN**

SASU + ASSOCIATION + PSG MERCHANDISING + SESE + PSG HANDBALL + SNC TRAINING CENTER + PSG JUDO

#### PROFIT AND LOSS ACCOUNT

**GROUP NET PROFIT (LOSS)** 

-109 829

Broadcasting rights Sponsors - Advertising Gate receipts Other income	165 666 372 817 67 572 201 285
TOTAL NON-TRANSFER EARNINGS	807 340
Total payroll Amortisation of transfer fees Players' agents / Intermediaries fees Other expenses TOTAL NON-TRANSFER EXPENSES	621 183 123 701 35 387 181 985 <b>962 256</b>
OPERATING RESULT (LOSS)	-154 916
OPERATING RESULT (LOSS) PROFIT (LOSS) FROM TRANSFERS	-154 916 45 397
PROFIT (LOSS) FROM TRANSFERS Financial profit (loss)	<b>45 397</b>
PROFIT (LOSS) FROM TRANSFERS  Financial profit (loss)  Exceptional profit (loss): 0ther	<b>45 397</b> 3 684 -1 557

Other fixed assets 432 420 88 216 Receivables on player transfers 276 662 Other current assets Cash and marketable securities 70 017 TOTAL ASSETS 1090452 292 075 Net equity 88 742 Shareholder current accounts 7 079 Provisions for liabilities and charges Financial debts 71362 175 750 Debts on player transfers 455 444 Other debts

223 137

1090452

**BALANCE SHEET** 

TOTAL LIABILITIES

Intangible assets: transfer fees

NET PROFIT (LOSS) -109 829



## **STADE DE REIMS**

SA + ASSOCIATION

PROFIT AND LOSS ACCOUNT	К€
Broadcasting rights Sponsors - Advertising Gate receipts Other income	18 856 6 158 4 950 28 014
TOTAL NON-TRANSFER EARNINGS	57 978
Total payroll Amortisation of transfer fees Players' agents / Intermediaries fees Other expenses TOTAL NON-TRANSFER EXPENSES	43 957 15 318 4 866 20 178 <b>84 319</b>
OPERATING RESULT (LOSS)	-26 341
PROFIT (LOSS) FROM TRANSFERS	26 151
Financial profit (loss) Exceptional profit (loss): Other PROFIT (LOSS) BEFORE TAX	-108 500 <b>202</b>
Corporation tax	-58

NET PROFIT (LOSS) 144



BALANCE SHEET	K€
ntangible assets : transfer fees	35 401
ther fixed assets	8 253
eceivables on player transfers	29 340
ther current assets	4 208
ash and marketable securities	2 657
OTAL ASSETS	79 859
let equity	14 309
hareholder current accounts	1800
rovisions for liabilities and charges	12 743
inancial debts	10 088
lebts on player transfers	22 314
ther debts	18 605
OTAL LIABILITIES	79 859

NET PROFIT (LOSS)



## **STADE RENNAIS FC**

SASP + ASSOCIATION ETP ODORICO



Broadcasting rights Sponsors - Advertising Gate receipts Other income	46 5 18 0 11 9 32 5
TOTAL NON-TRANSFER EARNINGS	109 0
Total payroll Other operating expenses TOTAL NON-TRANSFER EXPENSES	116 2 24 3 <b>140 5</b>
OPERATING RESULT (LOSS)	-315
Transfer compensation received : capital gain Amortisation of transfer fees Players' agents / Intermediaries fees	80 9 44 3 15 3
PROFIT (LOSS) FROM TRANSFERS	212
Financial profit (loss) Exceptional profit (loss) Corporation tax	-2 0 -17

NET PROFIT (LOSS)

-14 018



BALANCE SHEET	K€
Intangible assets : transfer fees Other fixed assets	106 397 9 002
Receivables on player transfers	75 200
Other current assets	23 016
Cash and marketable securities	31 598
TOTAL ASSETS	245 213
Net equity	33 613
Shareholder current accounts	80 638
Provisions for liabilities and charges	726
Financial debts	11 050
Debts on player transfers	83 739
Other debts	35 447
TOTAL LIABILITIES	245 213

NET PROFIT (LOSS)



#### RC STRASBOURG ALSACE

SAS + ASSOCIATION

PROFIT AND LOSS ACCOUNT	K€
Broadcasting rights	17 902
Sponsors - Advertising	15 224
Gate receipts	8 315
Other income	20 622
TOTAL NON-TRANSFER EARNINGS	62 063
Total payroll	45 083
Amortisation of transfer fees	7 726
Players' agents / Intermediaries fees	1952
Other expenses	21 361
TOTAL NON-TRANSFER EXPENSES	76 122
OPERATING RESULT (LOSS)	-14 059
PROFIT (LOSS) FROM TRANSFERS	13 543
F1 11 (11 (11 (11 (11 (11 (11 (11 (11 (1	-75
Financial profit (loss)	-/3
Exceptional profit (loss): Other	-2 429
	, •





BALANCE SHEET	K€
Intangible assets : transfer fees	11 804
Other fixed assets	5 754
Receivables on player transfers	7 740
Other current assets	7 881
Cash and marketable securities	6 974
TOTAL ASSETS	40 153
Net equity	7 063
Shareholder current accounts	0
Provisions for liabilities and charges	3 318
Financial debts	9 154
Debts on player transfers	4 107
Other debts	16 510
TOTAL LIABILITIES	40 153

NET PROFIT (LOSS) -3 000



# **TOULOUSE FC**

SAS + ASSOCIATION

PROFIT AND LOSS ACCOUNT	K€
Broadcasting rights	17 794
Sponsors - Advertising	7 387
Gate receipts	8 801
Other income	12 760
TOTAL NON-TRANSFER EARNINGS	46 742
Total payroll	32 530
Amortisation of transfer fees	6 978
Players' agents / Intermediaries fees	1128
Other expenses	19 785
TOTAL NON-TRANSFER EXPENSES	60 421
OPERATING RESULT (LOSS)	-13 679
PROFIT (LOSS) FROM TRANSFERS	12 530
Financial profit (loss)	-739
Exceptional profit (loss): Other	2 039
PROFIT (LOSS) BEFORE TAX	151
Corporation tax	98
NET PROFIT (LOSS)	249



BALANCE SHEET	K€
Intangible assets: transfer fees	16 069
Other fixed assets	5 367
Receivables on player transfers	12 599
Other current assets	5 851
Cash and marketable securities	3 798
TOTAL ASSETS	43 684
Net equity	4 078
Shareholder current accounts	4 985
Provisions for liabilities and charges	1249
Financial debts	4 061
Debts on player transfers	8 823
Other debts	20 488
TOTAL LIABILITIES	43 684
NET PROFIT (LOSS)	249



# **ES TROYES AC**

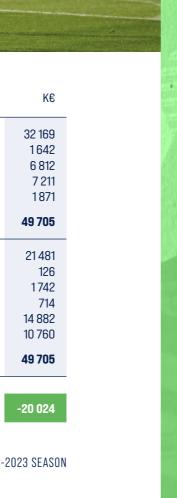
SASP + ASSOCIATION + ETMS

PROFIT AND LOSS ACCOUNT	K€
Broadcasting rights	13 847
Sponsors - Advertising	5 548
Gate receipts	2 871
Other income	18 842
TOTAL NON-TRANSFER EARNINGS	41 108
Total payroll	37 821
Amortisation of transfer fees	11 245
Players' agents / Intermediaries fees	2 574
Other expenses	13 307
TOTAL NON-TRANSFER EXPENSES	64 947
OPERATING RESULT (LOSS)	-23 839
PROFIT (LOSS) FROM TRANSFERS	4 695
Financial profit (loss)	-61
Exceptional profit (loss): Other	-819
PROFIT (LOSS) BEFORE TAX	-20 024
Corporation tax	0

NET PROFIT (LOSS)		-20 024
-------------------	--	---------



BALANCE SHEET	K€
Intangible assets : transfer fees Other fixed assets Receivables on player transfers Other current assets Cash and marketable securities	32 169 1 642 6 812 7 211 1 871
TOTAL ASSETS	49 705
Net equity Shareholder current accounts Provisions for liabilities and charges Financial debts Debts on player transfers Other debts	21 481 126 1 742 714 14 882 10 760
TOTAL LIABILITIES	49 705





INDIVIDUAL CLUB ACCOUNTS 2022-2023 SEASON







# **AMIENS SC**

SASP + ASSOCIATION

PROFIT AND LOSS ACCOUNT	K€
Broadcasting rights	4 430
Sponsors - Advertising	2 001
Gate receipts	1978
Other income	3 578
TOTAL NON-TRANSFER EARNINGS	11 987
Total payroll	10 592
Amortisation of transfer fees	3 062
Players' agents / Intermediaries fees	1570
Other expenses	9 829
TOTAL NON-TRANSFER EXPENSES	25 053
OPERATING RESULT (LOSS)	-13 066
PROFIT (LOSS) FROM TRANSFERS	14 173
Financial profit (loss)	-66
Exceptional profit (loss): Other	-868
PROFIT (LOSS) BEFORE TAX	173
Corporation tax	0



K€
2 797
3 237
16 183
7 965
9 139
39 321
10 166
8 113
200
4 370
3 780
12 692
39 321

NET PROFIT (LOSS)



# **ANNECY FC**

SAS + ASSOCIATION

PRUFII AND LUSS ACCUUNT	K
Broadcasting rights	4 19
Sponsors - Advertising	3 76
Gate receipts	136
Other income	167
TOTAL NON-TRANSFER EARNINGS	11 00
Total payroll	584
Amortisation of transfer fees	
Players' agents / Intermediaries fees	11
Other expenses	5 39
TOTAL NON-TRANSFER EXPENSES	11 35
OPERATING RESULT (LOSS)	-34
PROFIT (LOSS) FROM TRANSFERS	
Financial profit (loss)	-
Exceptional profit (loss): Other	
PROFIT (LOSS) BEFORE TAX	-35
Corporation tax	



BALANCE SHEET	K€
Intangible assets : transfer fees	0
Other fixed assets	1921
Receivables on player transfers	0
Other current assets Cash and marketable securities	2 159 1 791
oasii aliu iliai ketable securities	1731
TOTAL ASSETS	5 871
Net equity	2 695
Shareholder current accounts	0
Provisions for liabilities and charges	100
Financial debts	644
Debts on player transfers	0
Other debts	2 432
TOTAL LIABILITIES	5 871
NET PROFIT (LOSS)	-351

INDIVIDUAL CLUB ACCOUNTS 2022-2023 SEASON INDIVIDUAL CLUB ACCOUNTS 2022-2023 SEASON



## **SC BASTIA**

SA SCIC + ASSOCIATION + SUBSIDIARIES

PROFIT AND LOSS ACCOUNT	К€
Broadcasting rights	4 233
Sponsors - Advertising	2 967
Gate receipts	1514
Other income	3 943
TOTAL NON-TRANSFER EARNINGS	12 657
Total payroll	6 472
Amortisation of transfer fees	22
Players' agents / Intermediaries fees	94
Other expenses	6 198
TOTAL NON-TRANSFER EXPENSES	12 786
OPERATING RESULT (LOSS)	-129
PROFIT (LOSS) FROM TRANSFERS	806
Financial profit (loss)	-16
Exceptional profit (loss): Other	-298
PROFIT (LOSS) BEFORE TAX	363



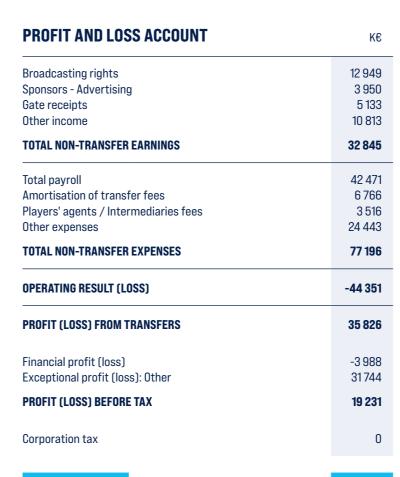
ALANCE SHEET	K€
tangible assets: transfer fees	78
ther fixed assets	3 491
eceivables on player transfers	658
ther current assets	1 4 4 7
ash and marketable securities	2 980
DTAL ASSETS	8 654
et equity	1565
nareholder current accounts	1858
rovisions for liabilities and charges	5
nancial debts	1 315
ebts on player transfers	0
ther debts	3 911
OTAL LIABILITIES	8 654

**NET PROFIT (LOSS)** 



#### **GIRONDINS DE BORDEAUX**

SAS + ASSOCIATION







BALANCE SHEET	K€
Intangible assets : transfer fees	13 210
Other fixed assets	8 236
Receivables on player transfers	4 522
Other current assets	24 198
Cash and marketable securities	38 032
TOTAL ASSETS	88 198
Net equity	-30 511
Shareholder current accounts	45 231
Provisions for liabilities and charges	15 871
Financial debts	6 972
Debts on player transfers	11 481
Other debts	39 154
TOTAL LIABILITIES	88 198

19 231

NET PROFIT (LOSS)

INDIVIDUAL CLUB ACCOUNTS 2022-2023 SEASON INDIVIDUAL CLUB ACCOUNTS 2022-2023 SEASON 31



# **SM CAEN**

SAS + ASSOCIATION

PROFIT AND LOSS ACCOUNT	K€
Broadcasting rights	4 874
Sponsors - Advertising	4 163
Gate receipts	2 715
Other income	3 062
TOTAL NON-TRANSFER EARNINGS	14 814
Total payroll	14 714
Amortisation of transfer fees	1169
Players' agents / Intermediaries fees	905
Other expenses	7 167
TOTAL NON-TRANSFER EXPENSES	23 955
TOTAL NON-TRANSFER EXPENSES  OPERATING RESULT (LOSS)	-9 141
OPERATING RESULT (LOSS)	-9 141
OPERATING RESULT (LOSS)  PROFIT (LOSS) FROM TRANSFERS	-9 141 6 398
OPERATING RESULT (LOSS)  PROFIT (LOSS) FROM TRANSFERS  Financial profit (loss)	<b>-9 141 6 398</b> -69





BALANCE SHEET	K€
Intangible assets : transfer fees Other fixed assets Receivables on player transfers Other current assets Cash and marketable securities	1094 4650 3794 2561 8339
TOTAL ASSETS	20 438
Net equity Shareholder current accounts Provisions for liabilities and charges Financial debts Debts on player transfers Other debts	7 192 7 117 4 299 564 8 259
TOTAL LIABILITIES	20 438

NET PROFIT (LOSS) -2 807



# DIJON FCO

SA + ASSOCIATION

PROFIT AND LOSS ACCOUNT	K
Broadcasting rights	7 36
Sponsors - Advertising	5 82
Gate receipts	78
Other income	3 39
TOTAL NON-TRANSFER EARNINGS	17 36
Total payroll	14 83
Amortisation of transfer fees	3 97
Players' agents / Intermediaries fees	44
Other expenses	10 90
TOTAL NON-TRANSFER EXPENSES	30 17
OPERATING RESULT (LOSS)	-12 80
PROFIT (LOSS) FROM TRANSFERS	4 66
Financial profit (loss)	65
Exceptional profit (loss): Other	23
PROFIT (LOSS) BEFORE TAX	-7 24

-7 210



BALANCE SHEET	K€
Intangible assets: transfer fees	939
Other fixed assets	5 412
Receivables on player transfers	4 015
Other current assets	11 321
Cash and marketable securities	2 130
TOTAL ASSETS	23 817
Net equity	10 815
Shareholder current accounts	0
Provisions for liabilities and charges	32
Financial debts	6 525
Debts on player transfers	1157
Other debts	5 288
TOTAL LIABILITIES	23 817
NET PROFIT (LOSS)	-7 210

32 INDIVIDUAL CLUB ACCOUNTS 2022-2023 SEASON INDIVIDUAL CLUB ACCOUNTS 2022-2023 SEASON 33



## **GRENOBLE FOOT 38**

SASP + ASSOCIATION

PROFIT AND LOSS ACCOUNT	K€
Broadcasting rights	4 211
Sponsors - Advertising	2 556
Gate receipts	1038
Other income	2 759
TOTAL NON-TRANSFER EARNINGS	10 564
Total payroll	7 802
Amortisation of transfer fees	196
Players' agents / Intermediaries fees	420
Other expenses	5 079
TOTAL NON-TRANSFER EXPENSES	13 497
TOTAL NON-TRANSPER EXPENSES	13 497
OPERATING RESULT (LOSS)	-2 933
	10 101
OPERATING RESULT (LOSS)	-2 933
OPERATING RESULT (LOSS)  PROFIT (LOSS) FROM TRANSFERS	-2 933 2 178
OPERATING RESULT (LOSS)  PROFIT (LOSS) FROM TRANSFERS  Financial profit (loss)	-2 933 2 178





BALANCE SHEET	K€
ntangible assets : transfer fees	243
Other fixed assets	1264
Receivables on player transfers	1500
Other current assets	1437
Cash and marketable securities	5 852
TOTAL ASSETS	10 296
let equity	1881
Shareholder current accounts	3 000
Provisions for liabilities and charges	175
inancial debts	2 344
Debts on player transfers	0
Other debts	2 896
TOTAL LIABILITIES	10 296

NET PROFIT (LOSS) -2



#### **EN AVANT GUINGAMP**

SA + ASSOCIATION

PROFIT AND LOSS ACCOUNT	K
Broadcasting rights	5 66
Sponsors - Advertising	4 13
Gate receipts	151
Other income	149
TOTAL NON-TRANSFER EARNINGS	12 80
Total payroll	10 24
Amortisation of transfer fees	71
Players' agents / Intermediaries fees	60
Other expenses	7 58
TOTAL NON-TRANSFER EXPENSES	19 14
OPERATING RESULT (LOSS)	-6 34
PROFIT (LOSS) FROM TRANSFERS	3 58
Financial profit (loss)	1
Exceptional profit (loss): Other	47
PROFIT (LOSS) BEFORE TAX	-2 27



BALANCE SHEET	K€
Intangible assets: transfer fees	596
Other fixed assets	5 989
Receivables on player transfers	4 175
Other current assets	1378
Cash and marketable securities	6 939
TOTAL ASSETS	19 077
Net equity	12 549
Shareholder current accounts	0
Provisions for liabilities and charges	6
Financial debts	1864
Debts on player transfers	0
Other debts	4 658
TOTAL LIABILITIES	19 077

NET PROFIT (LOSS)


INDIVIDUAL CLUB ACCOUNTS 2022-2023 SEASON INDIVIDUAL CLUB ACCOUNTS 2022-2023 SEASON 35



#### **STADE LAVALLOIS MAYENNE**

SASP + ASSOCIATION

PROFIT AND LOSS ACCOUNT	K€
Broadcasting rights	3 431
Sponsors - Advertising	2 284
Gate receipts	1056
Other income	1468
TOTAL NON-TRANSFER EARNINGS	8 239
Total payroll	5 592
Amortisation of transfer fees	18
Players' agents / Intermediaries fees	106
Other expenses	3 103
TOTAL NON-TRANSFER EXPENSES	8 819
TOTAL NON-TRANSFER EXPENSES  OPERATING RESULT (LOSS)	-580
OPERATING RESULT (LOSS)	-580
OPERATING RESULT (LOSS)  PROFIT (LOSS) FROM TRANSFERS	-580 618
OPERATING RESULT (LOSS)  PROFIT (LOSS) FROM TRANSFERS  Financial profit (loss)	-580 618





ALANCE SHEET	K€
tangible assets : transfer fees ther fixed assets ceivables on player transfers ther current assets ash and marketable securities	17 945 166 1314 2 910
OTAL ASSETS	5 352
et equity nareholder current accounts ovisions for liabilities and charges nancial debts ebts on player transfers ther debts	3 150 -9 127 550 0 1 534
OTAL LIABILITIES	5 352





## LE HAVRE AC

SASP + ASSOCIATION + SCI + SUBSIDIARIES

PROFIT AND LOSS ACCOUNT	Kŧ
Broadcasting rights	5 73
Sponsors - Advertising	5 330
Gate receipts	2 13
Other income	5 997
TOTAL NON-TRANSFER EARNINGS	19 19
Total payroll	15 710
Amortisation of transfer fees	369
Players' agents / Intermediaries fees	22
Other expenses	13 024
TOTAL NON-TRANSFER EXPENSES	29 33
OPERATING RESULT (LOSS)	-10 13
PROFIT (LOSS) FROM TRANSFERS	3 93
Financial profit (loss)	-44
Exceptional profit (loss): Other	3 97
PROFIT (LOSS) BEFORE TAX	-2 678



BALANCE SHEET	K€
Intangible assets: transfer fees	874
Other fixed assets	3 781
Receivables on player transfers	9 337
Other current assets	6 195
Cash and marketable securities	1458
TOTAL ASSETS	21 645
Net equity	824
Shareholder current accounts	71
Provisions for liabilities and charges	15
Financial debts	7 8 9 6
Debts on player transfers	602
Other debts	12 237
TOTAL LIABILITIES	21 645

NET PROFIT (LOSS)

INDIVIDUAL CLUB ACCOUNTS 2022-2023 SEASON INDIVIDUAL CLUB ACCOUNTS 2022-2023 SEASON



## FC METZ

SASP + ASSOCIATION

Broadcasting rights	8 958
Sponsors - Advertising	5 958
Gate receipts	3 653
Other income	13 373
TOTAL NON-TRANSFER EARNINGS	31942
Total payroll	21804
Amortisation of transfer fees	4 043
Players' agents / Intermediaries fees	1223
Other expenses	22 452
TOTAL NON-TRANSFER EXPENSES	49 522
OPERATING RESULT (LOSS)	-17 580
PROFIT (LOSS) FROM TRANSFERS	21 696
Financial profit (loss)	-2 929
Exceptional profit (loss): Other	-198
PROFIT (LOSS) BEFORE TAX	989
Corporation tax	0



ALANCE SHEET	K€
tangible assets : transfer fees	6 396
ther fixed assets	20 290
eceivables on player transfers	7 146
ther current assets	18 741
ash and marketable securities	5 591
OTAL ASSETS	58 164
et equity	26 390
nareholder current accounts	0
rovisions for liabilities and charges	888
nancial debts	7 852
ebts on player transfers	3 502
ther debts	19 532
OTAL LIABILITIES	58 164

NET PROFIT (LOSS)



K
4 61
81
83
2 25
8 52
7 26
175
20
3 88
13 10
-4 58
71
-17
84
-3 20



BALANCE SHEET	K€
Intangible assets: transfer fees	341
Other fixed assets	3 242
Receivables on player transfers	2 606
Other current assets	4 665
Cash and marketable securities	10 526
TOTAL ASSETS	21 380
Net equity	5 262
Shareholder current accounts	7 479
Provisions for liabilities and charges	1838
Financial debts	4 321
Debts on player transfers	0
Other debts	2 480
TOTAL LIABILITIES	21380
NET PROFIT (LOSS)	-3 203

INDIVIDUAL CLUB ACCOUNTS 2022-2023 SEASON INDIVIDUAL CLUB ACCOUNTS 2022-2023 SEASON 39



#### **CHAMOIS NIORTAIS**

SA + ASSOCIATION

PROFIT AND LOSS ACCOUNT	K€
Broadcasting rights	4 035
Sponsors - Advertising	770
Gate receipts	408
Other income	2 144
TOTAL NON-TRANSFER EARNINGS	7 357
Total payroll	5 546
Amortisation of transfer fees	318
Players' agents / Intermediaries fees	82
Other expenses	3 217
TOTAL NON-TRANSFER EXPENSES	9 163
TOTAL NON-TRANSFER EXPENSES  OPERATING RESULT (LOSS)	9 163
OPERATING RESULT (LOSS)	-1806
OPERATING RESULT (LOSS)  PROFIT (LOSS) FROM TRANSFERS	-1806 55
OPERATING RESULT (LOSS)  PROFIT (LOSS) FROM TRANSFERS  Financial profit (loss)	<b>-1806 55</b> 52





ALANCE SHEET	K€
tangible assets : transfer fees ther fixed assets eceivables on player transfers ther current assets ash and marketable securities	171 788 1110 2 598 697
DTAL ASSETS	5 364
et equity nareholder current accounts rovisions for liabilities and charges nancial debts ebts on player transfers ther debts	-16 300 76 1 449 13 3 542
OTAL LIABILITIES	5 364

NET PROFIT (LOSS)



## **PARIS FC**

SASP + ASSOCIATION

PROFIT AND LOSS ACC	DUNT
Broadcasting rights	
Sponsors - Advertising	
Gate receipts	
Other income	

Corporation tax

Total payroll
Amortisation of transfer fees
Players' agents / Intermediaries fees
Other expenses

15 132

16 177

Amortisation of transfer fees
514

Players' agents / Intermediaries fees
Other expenses
8 254

TOTAL NON-TRANSFER EXPENSES
25 410

K€

OPERATING RESULT (LOSS)

PROFIT (LOSS) FROM TRANSFERS

7 145

Financial profit (loss)

Exceptional profit (loss): Other

97

PROFIT (LOSS) BEFORE TAX

-2 902

NET PROFIT (LOSS) -2 907



BALANCE SHEET	K€
Intangible assets: transfer fees	81
Other fixed assets	6 558
Receivables on player transfers	9 185
Other current assets	8 278
Cash and marketable securities	11 757
TOTAL ASSETS	35 859
Net equity	16 272
Shareholder current accounts	818
Provisions for liabilities and charges	0
Financial debts	6 644
Debts on player transfers	1539
Other debts	10 586
TOTAL LIABILITIES	35 859

NET PROFIT (LOSS) -2 907

INDIVIDUAL CLUB ACCOUNTS 2022-2023 SEASON INDIVIDUAL CLUB ACCOUNTS 2022-2023 SEASON 41

-1 482



PROFIT AND LOSS ACCOUNT	K€
Broadcasting rights	3 780
Sponsors - Advertising	2 420
Gate receipts	667
Other income	2 695
TOTAL NON-TRANSFER EARNINGS	9 562
Total payroll	5 829
Amortisation of transfer fees	0
Players' agents / Intermediaries fees	319
Other expenses	3 484
TOTAL NON-TRANSFER EXPENSES	9 632
OPERATING RESULT (LOSS)	-70
PROFIT (LOSS) FROM TRANSFERS	580
Financial profit (loss)	0
Exceptional profit (loss): Other	0
PROFIT (LOSS) BEFORE TAX	510
Corporation tax	-131

NET PROFIT (LOSS)		379
-------------------	--	-----

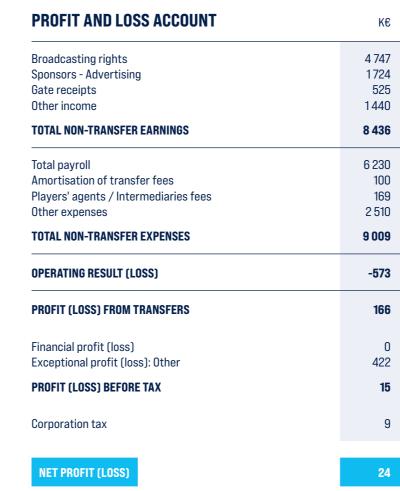


ALANCE SHEET	K€
tangible assets : transfer fees	0
ther fixed assets	255
eceivables on player transfers	0
ther current assets	1 317
ash and marketable securities	2 926
OTAL ASSETS	4 498
et equity	2 437
nareholder current accounts	0
rovisions for liabilities and charges	0
nancial debts	58
ebts on player transfers	0
ther debts	2 003
OTAL LIABILITIES	4 498



#### QUEVILLY ROUEN MÉTROPOLE

SAS + ASSOCIATION





BALANCE SHEET	K€
Intangible assets: transfer fees	100
Other fixed assets	140
Receivables on player transfers	0
Other current assets	913
Cash and marketable securities	1 414
TOTAL ASSETS	2 567
Net equity	1005
Shareholder current accounts	1
Provisions for liabilities and charges	0
Financial debts	84
Debts on player transfers	0
Other debts	1 477
TOTAL LIABILITIES	2 567
NET PROFIT (LOSS)	24

42 INDIVIDUAL CLUB ACCOUNTS 2022-2023 SEASON INDIVIDUAL CLUB ACCOUNTS 2022-2023 SEASON 43



#### **RODEZ AVEYRON FOOTBALL**

SASP + ASSOCIATION

PROFIT AND LOSS ACCOUNT	K€
Broadcasting rights	4 433
Sponsors - Advertising	701
Gate receipts	899
Other income	3 446
TOTAL NON-TRANSFER EARNINGS	9479
Total payroll	6 082
Amortisation of transfer fees	203
Players' agents / Intermediaries fees	259
Other expenses	3 441
TOTAL NON-TRANSFER EXPENSES	9985
TOTAL NON-TRANSFER EXPENSES  OPERATING RESULT (LOSS)	9985 -506
OPERATING RESULT (LOSS)	-506
OPERATING RESULT (LOSS)  PROFIT (LOSS) FROM TRANSFERS	-506 808
OPERATING RESULT (LOSS)  PROFIT (LOSS) FROM TRANSFERS  Financial profit (loss)	- <b>506 808</b> -20





ALANCE SHEET	K€
tangible assets : transfer fees her fixed assets	153 585
ceivables on player transfers	0
her current assets ish and marketable securities	4 054 552
ITAL ASSETS	5 344
et equity	1654
areholder current accounts	99
ovisions for liabilities and charges	0
nancial debts	729
ebts on player transfers her debts	0 2 862
TAL LIABILITIES	5 344

NET PROFIT (LOSS)



#### **AS SAINT-ÉTIENNE**

SASP + ASSOCIATION + SCI JEAN SNELLA + ASSE GROUPE + ASSE PRODUCTS

PROFIT AND LOSS ACCOUNT	K€
Broadcasting rights	5 754
Sponsors - Advertising	6 877
Gate receipts	2 955
Cost of transfers	33 087
Other income	4 844
TOTAL INCOME	53 517
Total payroll	27 416
Amortisation of transfer fees	3 933
Net book value of the players transferred	2 023
Players' agents / Intermediaries fees	1033
Other expenses	18 563
TOTAL EXPENSES	52 968
OPERATING INCOME	549
Financial profit (loss)	-278
Exceptional profit (loss): Other	137
PROFIT (LOSS) BEFORE TAX	408
Corporation tax	-257
NET PROFIT (LOSS)	151



BALANCE SHEET	K€
Intangible assets: transfer fees	3 946
Other fixed assets	20 821
Receivables on player transfers	9 654
Other current assets	8 358
Cash and marketable securities	18 161
TOTAL ASSETS	60 940
Net equity	16 596
Shareholder current accounts	117
Provisions for liabilities and charges	3 016
Financial debts	18 265
Debts on player transfers	878
Other debts	22 068
TOTAL LIABILITIES	60 940
NET PROFIT (LOSS)	151



#### FC SOCHAUX-MONTBÉLIARD

SA + ASSOCIATION

PROFIT AND LOSS ACCOUNT	K€
Broadcasting rights	5 310
Sponsors - Advertising	2 515
Gate receipts	2 481
Other income	2 273
TOTAL NON-TRANSFER EARNINGS	12 579
Total payroll	19 654
Amortisation of transfer fees	3
Players' agents / Intermediaries fees	886
Other expenses	9 988
TOTAL NON-TRANSFER EXPENSES	30 531
TOTAL NON-TRANSFER EXPENSES  OPERATING RESULT (LOSS)	30 531 -17 952
OPERATING RESULT (LOSS)	-17 952
OPERATING RESULT (LOSS) PROFIT (LOSS) FROM TRANSFERS	-17 952 3 833
OPERATING RESULT (LOSS)  PROFIT (LOSS) FROM TRANSFERS  Financial profit (loss)	-17 952 3 833





BALANCE SHEET	K€
ntangible assets : transfer fees	0
Other fixed assets	2890
Receivables on player transfers	449
Other current assets	2 220
Cash and marketable securities	2 261
TOTAL ASSETS	7 820
let equity	-633
Shareholder current accounts	1000
Provisions for liabilities and charges	1509
inancial debts	0
Debts on player transfers	189
Other debts	5 755
OTAL LIABILITIES	7 820

NET PROFIT (LOSS) -1 852



## **VALENCIENNES FC**

SASP + ASSOCIATION

PROFIT AND LOSS ACCOUNT	K
Broadcasting rights	480
Sponsors - Advertising	169
Gate receipts	63
Other income	128
TOTAL NON-TRANSFER EARNINGS	8 41
Total payroll	9 19
Amortisation of transfer fees	8
Players' agents / Intermediaries fees	23
Other expenses	5 39
TOTAL NON-TRANSFER EXPENSES	14 91
OPERATING RESULT (LOSS)	-6 49
PROFIT (LOSS) FROM TRANSFERS	2 35
Financial profit (loss)	-29
Exceptional profit (loss): Other	-13
PROFIT (LOSS) BEFORE TAX	-4 57





BALANCE SHEET	K€
Intangible assets: transfer fees	55
Other fixed assets	9 167
Receivables on player transfers	794
Other current assets	1809
Cash and marketable securities	430
TOTAL ASSETS	12 255
Net equity	-9 844
Shareholder current accounts	10 946
Provisions for liabilities and charges	8
Financial debts	4 030
Debts on player transfers	444
Other debts	6 671
TOTAL LIABILITIES	12 255
NET PROFIT (LOSS)	-4 576

INDIVIDUAL CLUB ACCOUNTS 2022-2023 SEASON INDIVIDUAL CLUB ACCOUNTS 2022-2023 SEASON 47



6 rue Léo Délibes, 75116 Paris

01 53 65 38 02 - infos@lfp.fr www.lfp.fr